


FORM ART ACTIVITY


Inspired by Alice Aycock's Drawings

Team up with contemporary artist Alice Aycock and create a collaborative drawing of a three-dimensional form.

- On the back of this paper you will find a detail of a drawing by Alice Aycock.
- Look at the lines, shapes, and colors she used.
- Connect your lines to her lines, and your shapes to her shapes. Pick similar colors to make it look like her drawing is part of your drawing. Do you see straight lines or curved lines? Geometric shapes or organic shapes? Warm colors or cool colors?

Your finished drawing might look something like this:








FORM ART ACTIVITY

Inspired by Alice Aycock's Drawings

Team up with contemporary artist Alice Aycock and create a collaborative drawing of a three-dimensional form.

- On the next sheet you will find a detail of a drawing by Alice Aycock.
- Look at the lines, shapes, and colors she used.
- Connect your lines to her lines, and your shapes to her shapes. Pick similar colors to make it look like her drawing is part of your drawing. Do you see straight lines or curved lines? Geometric shapes or organic shapes? Warm colors or cool colors?

Your finished drawing might look something like this:







FORM ART ACTIVITY

Inspired by Alice Aycock's Drawings

Team up with contemporary artist Alice Aycock and create a collaborative drawing of a three-dimensional form.

- On the back of this paper you will find a detail of a drawing by Alice Aycock.
- Look at the lines, shapes, and colors she used.
- Connect your lines to her lines, and your shapes to her shapes. Pick similar colors to make it look like her drawing is part of your drawing. Do you see straight lines or curved lines? Geometric shapes or organic shapes? Warm colors or cool colors?

Your finished drawing might look something like this:



